

RUSSELLVILLE CITY

SCHOOL SYSTEM SNAPSHOT: 2020 EDITION*
1945 Waterloo Road | Russellville, AL 35653 | (256) 331-2001

Superintendent Board Members **Heath Grimes**

Judy Pounders, John G. Batchelor, Bret Gist, Jerry W. Groce, Greg Trapp

By the Numbers

	Schools ¹	5
ķī	Students/ADM ²	2,379
×	Free & Reduced Lunch	33%
	Community Eligibility Program	40%
	Number of Route Buses ³	22
•	State-Funded Buses ⁴	100%
	Students Bused	1,179
Å	Full-Time Employees	295
	Teachers	163
	Principals/ Assistant Principals	9
	Counselors	5
	Librarians	4
	Other Certified Employees	6
	Support Personnel	108



\$2,052,008

Cost of One Month's Operation 5

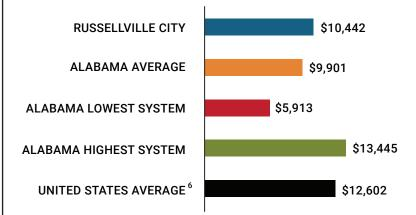


1.69

Number of Months Reserve Balance

Compare Your School System

Total Per-Pupil Expenditures (PPE)



Russellville City

Per Pupil Expenditures

Federal PPE Rank ______ 23
State PPE Rank ______ 72

Local PPE Rank _____45



Per Pupil Expenditures among 137 systems

OVERALL SYSTEM RANK 37

¹ Schools with enrollment, including Alternative and Career Technical Education

² Average Daily Membership

 $^{^{\}rm 3}$ Data collected in FY16 and used for FY18 funding

 $^{^{\}rm 4}$ Percent of school system bus fleet renewal eligible for state funding

 $^{^{\}rm 5}$ Calculation excludes Transportation Fleet Renewal and Public School Fund Capital Outlay

 $^{^{\}rm 6}$ 2017-2018 NEA Rankings of the States

School System Revenue

How was your school system funded?1

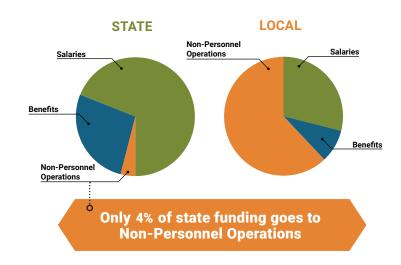


School System Spending

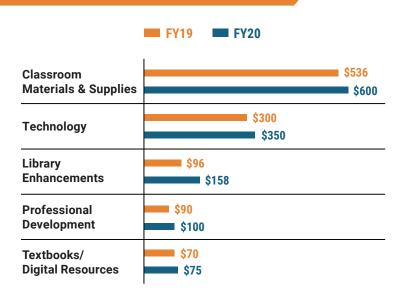
How did your school system spend state & local dollars?

	STATE SPENDING ^{2,3}	LOCAL SPENDING ²
Salaries	\$10,673,355	\$1,556,329
Benefits	\$4,167,824	\$506,270
Non-Personnel Operations	\$574,557	\$3,316,038
TOTAL	\$15,415,737	\$5,378,637

Revenues and expenditures may contain nominal variances



Instructional Support



Educational Advancement & Technology Fund



⁴These one-time supplemental funds may be used for repairs and deferred maintenance, classroom instructional supplies, insurance for facilities, transportation, technology and school safety measures.

System Debt

TOTAL DEBT⁵ **DEBT PER STUDENT** \$3,519,187 \$1,479

⁵The debt totals in system audit reports may differ due to audit adjustments



Sally Smith, J.D. **Executive Director**

Lissa Tucker, J.D. Director of Government Relations 43 South Jackson Street Montgomery, Alabama 36104

1-800-562-0601 | AlabamaSchoolBoards.org



² Does not include debt service or capital outlay

³ Includes 10-mill match